SHELTER Atrium Tent





Color for selection



Grey



Black

Atrium Tent-Gable 30m

| Available Profiles: 120x200x4m |
|--------------------------------|
| 120x250x4mm |
| 120x300x5mm |

Frame

Powder Coated: Black/Gray

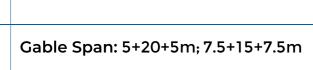
Ornaments: Jeweled Lattice-Style

Bubble-style

Material: Hard Pressed Extruded Alu-

minum Alloy T6061/T6

Companents: Powder Coated, Higher **Grade Corrosion-Resistant Structure**



Specifications

Roof Pitch: 18°

Overhang: 500mm

Eave Height: 3m/4m

Ridge Height: 9.9m/10.9m

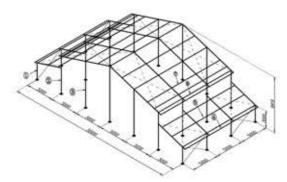
Bay Distance: 5m

Cover

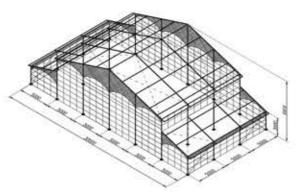
Roof: 950g/Sqm

Clear PVC With Black Trim

Elevation: Horizontal Glass Wall or 950g/Sqm Clear PVC With Black Trim



Frame



Atrium Tent Frame

Atrium Tent



LAKE PARTY



COMMERCIAL PARTY



LUXURY WEDDING



Length **Unlimited**



CN

Eave height Max. 4m(13ft)



Ridge height Max. 10m (33ft)



Bay distance

admin@shelter-structures.com



Max. windload 5m (16ft) 120km/h (75mph)

CONTACT

Span

Max. 30m(98ft)

US **United States Office**

+1 424-254-9172 405 Via Chico Suite 1, Palos Verdes Estates, CA 90274

China Office

No 1, Huanghe Section, Songshan Road, Chaotian Industrial Zone, Shilou Town, Panyu District, Guangzhou, 511447







OPEN-AIR



CLEARANCE